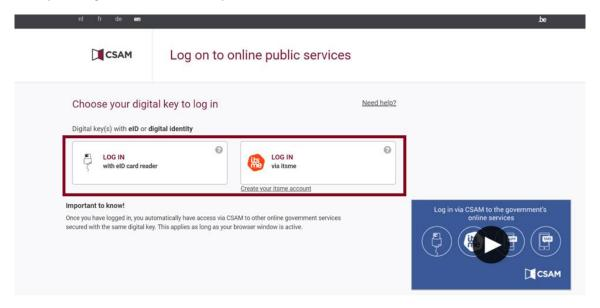


Dashboard Access elD card reader / itsme

On the SAS log-in screen, please click the option to log in using your corporate credentials.



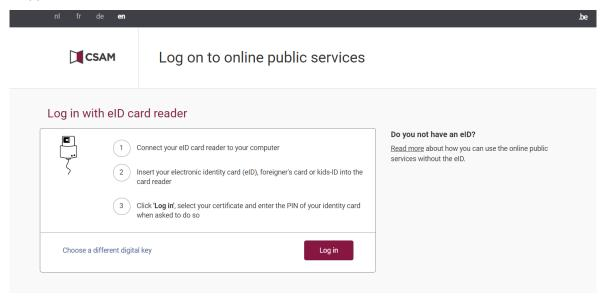
This should redirect you to a new screen with two log in options: either with a eID card reader or with itsme (the itsme option requires you to have the itsme app and account, or you can create a new account by clicking the link under the option).






eID card reader

If you have an eID card reader, you can follow the instructions on the page in order to gain access to your approved dashboards.



itsme

If you have an itsme account, you can fill in the mobile phone number connected to your itsme account to receive instructions to access your approved dashboards.



If you do not have an itsme account yet but would like to create one, you can do so by going to this link:

https://www.itsme.be/en/get-started